

ARTICLE

Testing hypotheses of habitat use and temporal activity in relation to body plan in a Mediterranean lizard community

Lorenzo Rugiero, Massimo Capula, Daniele Dendi, Fabio Petrozzi, Julia E. Fa, Stephan M. Funk, Russell L. Burke, and Luca Luiselli

Abstract: A body plan (bauplan) is a suite of morphological characters shared by phylogenetically related animals at some point during their development. Despite its value, the bauplan concept is still rarely employed to characterize functional groups in community ecology. Here, we examine habitat use and spatio-temporal activity correlates of an entire seven-species community of lizards with different bauplans. The study was carried out in three locations in central Italy, encompassing a complex landscape with a patchy mosaic of a wide variety of habitats and microclimates. We tested four hypotheses regarding niche breadth, habitat use, and activity patterns. The first hypothesis, niche complementarity, in which species with similar body shapes should non-randomly partition available habitats, was not supported. By contrast, the hypotheses that larger bodied species should have a wider niche breadth, that slower species should inhabit habitat types of higher cover, and species inhabiting open sunny habitats should exhibit more seasonally variable activity patterns, were all supported by the data. Sympatric lizard communities in our study area were clearly organized by autecological constraints and eco-physiological attributes.

Key words: Sauria, Western Green Lizard, Lacerta bilineata, Common Wall Lizard, Podarcis muralis, Italian Wall Lizard, Podarcis siculus, Mediterranean House Gecko, Hemidactylus turcicus, Common Wall Gecko, Tarentola mauritanica, Italian Slow Worm, Anguis veronensis, Italian Three-toed Skink, Chalcides chalcides, Mediterranean, resource partitioning, bauplan, autecological constraints, eco-physiological attributes.

Résumé: Un plan de construction (bauplan) est un ensemble de caractères morphologiques qu'ont en commun, à un moment ou un autre de leur développement, des animaux phylogénétiquement apparentés. Malgré sa valeur, le concept de plan de construction demeure rarement employé pour caractériser les groupes fonctionnels en écologie des communautés. Nous examinons des corrélats de l'utilisation d'habitats et de l'activité spatiotemporelle de l'ensemble d'une communauté de sept espèces de lézards présentant différents plans de construction. L'étude a été menée en trois sites du centre de l'Italie couvrant un paysage complexe caractérisé par une mosaïque parcellaire d'habitats et de microclimats très variés. Nous avons vérifié quatre hypothèses concernant la largeur de niche, l'utilisation d'habitats et les motifs d'activité. La première hypothèse, de complémentarité des niches, selon laquelle des espèces aux formes de corps semblables devraient se partager les habitats disponibles de manière non aléatoire, n'est pas appuyée par les observations. En revanche, les hypothèses selon lesquelles la largeur de niche d'espèces à plus grands corps devrait être plus grande, les espèces plus lentes devraient habiter des types d'habitats au couvert plus important et les motifs d'activité d'espèces vivant dans des habitats ouverts ensoleillés devraient présenter de plus importantes variations saisonnières sont toutes appuyées par les données. Les communautés de lézards sympatriques dans la région d'étude étaient clairement organisées en fonction de contraintes autoécologiques et d'attributs écophysiologiques. [Traduit par la Rédaction]

Mots-clés: sauriens, lézard vert occidental, Lacerta bilineata, lézard des murailles, Podarcis muralis, lézard des ruines, Podarcis siculus, gecko verruqueux, Hemidactylus turcicus, tarente de Maurétanie, Tarentola mauritanica, orvet de Vérone, Anguis veronensis, seps tridactyle, Chalcides chalcides, Méditerranée, partage des ressources, plan de construction, contraintes autoécologiques, attributs écophysiologiques.

Received 19 April 2021. Accepted 21 May 2021.

L. Rugiero. Institute for Development, Ecology, Conservation and Cooperation, via G. Tomasi di Lampedusa 33, I-00144 Rome, Italy.

M. Capula. Museo Civico di Zoologia, Rome, Italy.

D. Dendi and L. Luiselli. Institute for Development, Ecology, Conservation and Cooperation, via G. Tomasi di Lampedusa 33, I-00144 Rome, Italy; Department of Applied and Environmental Biology, Rivers State University of Science and Technology, P.M.B. 5080, Port Harcourt, Nigeria; Department of Zoology, University of Lomé, Lomé, Togo.

F. Petrozzi. Ecolobby, Rome, Italy.

J.E. Fa. Department of Natural Sciences, School of Science and the Environment, Manchester Metropolitan University, Manchester, M1 5GD, UK; Center for International Forestry Research (CIFOR), CIFOR Headquarters, Bogor, 16115, Indonesia.

S.M. Funk. Nature Heritage, Jersey, Channel Islands, UK.

R.L. Burke. Department of Biology, Hofstra University, New York, USA.

Corresponding author: Luca Luiselli (email: l.luiselli@ideccngo.org).

© 2021 The Author(s). Permission for reuse (free in most cases) can be obtained from copyright.com.

Introduction

In evolutionary biology, a suite of characters shared by a group of phylogenetically related animals at some point during their development is defined as body plan or "bauplan" (Woodger 1945; Rieppel 2006; Willmore 2012). The concept has represented an important element in evolutionary developmental biology, evo-devo (Tsessarsky 2020), and the evolutionary ecology of organisms (e.g., Hall 1999; Willmore 2012). However, bauplan has not been explicitly used in community ecology studies, despite this being a central concept for distinguishing the various guilds within truly "functional groups". Most often, community ecology studies define the various guilds in terms of either phylogenetic units (varanids versus agamids, etc.) or "natural history characterized" units (terrestrial versus arboreal, etc.). Thus, the concept of bauplan may be the ideal synthesis between phylogenetic and natural history characteristics (Stankowich and Stensrud 2019) and, therefore, particularly useful for determining assembly rules of biotic communities. To our knowledge, bauplan has not been explicitly used in community ecology studies.

Lizards are traditionally the most popular model organisms in community ecology studies (e.g., Pianka 1986; Flesch et al. 2017; Grundler et al. 2017; Jiménez-Robles and De la Riva 2019). This group of terrestrial vertebrates are particularly suited for this kind of study because they are easily observed, are found in a large range of temperate and tropical ecosystems, and often exhibiting a remarkable array of species diversity (Helmer et al. 1989; Maura et al. 2011; Zakkak et al. 2015; Simbula et al. 2019; Vacheva et al. 2020). Although sympatric lizard species often display patterns of niche partitioning along the trophic axis (Luiselli 2008; Sheu et al. 2020), the spatial dimension of the niche is instead the usual primary partitioning axis (Toft 1985; Arnold 1987; Gonçalves-Sousa et al. 2019; Sillero et al. 2020). Given this, the study of habitat use patterns by sympatric lizards can greatly contribute to ecological community theory (Arnold 1987; Gonçalves-Sousa et al. 2019; Sillero et al. 2020). For instance, previous data demonstrated remarkable discrepancies in the habitat selection patterns even within the same lizard clades, with some studies documenting a clear ontogenetic shift in habitat use (e.g., Jenssen et al. 1998), whereas others failed in finding any ontogenetic effect on structural niche use (e.g., Powell and Russell 1992).

Like Caribbean *Anolis* Daudin, 1802 lizards (Losos 2011; Pringle et al. 2019) and Australian desert lizards (Pianka 1986), European lizards offer an interesting and logistically convenient system for testing predictions of community ecology theory (e.g., Sillero et al. 2020). These animals are often abundant, conspicuous, and approachable, and therefore it is often easier to observe and record data on their spatial ecologies than for less abundant and more elusive animals.

Microhabitat features useful in studying the ecology of European lizards can be divided into structural and climatic (Arnold 1987). Structural features include whether the microhabitat is flat or elevated, whether its surfaces are more or less continuous or broken, the nature of the substrate (e.g., rock, stones, vegetation), and the types of refuges used. These are responsible for much of the apparent differences in the spatial distribution of species, for instance, species that climb high have elevated scores for occurrence on rock or its functional equivalents, and for using crevices as refuges (Arnold 1987). Climatic features include humidity, temperature, and shadiness of the habitats and are often intercorrelated with structural features. These are more important in large-scale studies of niche ecology than in smaller scale studies (Escoriza and Amat 2021).

In the present study, we examined habitat use and temporal activity correlates of an entire community of lizards in three locations in central Italy (Tolfa Mountains, province of Rome). These study sites consist of a complex landscape composed of habitat patches that include a variety of environmental typologies


typical of the area. Habitats range from open dry Mediterranean maquis to habitat types with damp vegetation, tall trees with cooler climate and higher humidity. Using this wide range of habitat features potentially available to lizards, we explored the spatio-temporal patterns of lizard community structure. This community is composed of species belonging to three main types of bauplan: type 1 was a typical "lacertid bauplan" with long legs, long tail, and slender body, allowing them to run quickly on the ground but also climb efficiently on vertical substrates (three species: the larger Western Green Lizard (Lacerta bilineata Daudin, 1802) and the smaller Common Wall Lizard (Podarcis muralis (Laurenti, 1768)) and Italian Wall Lizard (Podarcis siculus (Rafinesque-Schmaltz, 1810))); type 2 was a typical "gecko bauplan" with adhesive toe pads, allowing them to climb well even on vertical surfaces (two species: the Mediterranean House Gecko (Hemidactylus turcicus (Linnaeus, 1758)) and the Common Wall Gecko (Tarentola mauritanica (Linnaeus, 1758))); type 3 was an elongated, slender "snake-like" bauplan, allowing them to only move on ground and burrow underground (two species: the Italian Slow Worm (Anguis veronensis Pollini, 1818) and the Italian Three-toed Skink (Chalcides chalcides (Linnaeus, 1758)).

Using this suite of sympatric species with different bauplans, we analysed four explicit hypotheses. The "niche complementarity" theory (Schoener 1974) suggests that bauplans which use similar structural habitats tend to differ in climatic requirements and vice versa, to minimize potential interspecific competition. In lizards, species with similar bauplans tend to select structurally similar habitats (e.g., Arnold 1987) and hence potentially compete when resources are limited (Toft 1985). Therefore, we hypothesized that species with similar bauplans should nonrandomly partition available habitats, showing less overlap in habitat niche overlap than for species belonging to different bauplans. For instance, the different species belonging to type 1 should differ in shadiness or vegetation cover of the habitats they occupy, with some species being linked to open sunny habitats and others to closed wet habitats. Again, the same habitat partitioning pattern should occur between geckos (type 2) or between the "elongated lizards" (type 3). For instance, in Salamanca (Spain), the lizard community was distributed in clusters, with species of the same genus (same bauplan according to our criteria presented herewithin) segregated almost totally by inhabiting different habitats, whereas species of different genera presented partial segregation, sharing some habitats (Sillero and Gomes 2016). In the latter study, ground-dwelling species showed partial spatial segregation, whereas the saxicolous species presented a high degree of spatial segregation (Sillero and Gomes 2016). If the niche complementarity theory is supported, then we predicted that (i) the habitat niche overlap between species belonging to the same bauplan group should be significantly lower than that observed between species of different bauplan groups, and (ii) an evidence of a community structure compatible with non-random niche partitioning should be detected.

As a second hypothesis, we tested whether the species with the largest body size exhibited a wider habitat niche breadth in the patchy mosaic landscape than species with the smaller body size. This hypothesis is based on the fact that, in lizards, home-range sizes are generally positively correlated with individual's body size (e.g., Turner et al. 1969; Christian and Waldschmidt 1984) and therefore we predicted that the space requirements of larger bodied species exceeded the space available in habitat types within the relatively narrow mosaics of woods, maquis, and pastures in the study area. Thus, in our study case, we predicted that the largest bodied species, *L. bilineata*, would exhibit a wider habitat niche breadth than the other, smaller bodied species, as it has much larger individual home-range size than the other species (Saint Girons and Bradshaw 1989).

Lizards represent important prey for a variety of predators in Mediterranean ecosystems (carnivores, birds of prey, and snakes; e.g., Rugiero et al. 1995; Capizzi and Luiselli 1996), and thereby

Fig. 1. Some of the habitat types at the study area during the early spring: (a) blackberry (genus *Rubus*); (b) grassland; (c, d) two types of stony walls. Colour version online.



rely on running speed and (or) cryptic colourations or behaviours to avoid predation (Vanhooydonck and Van Damme 2003). As a third hypothesis, we predicted that lizard species with slower movements and cryptic colouration would inhabit more closed habitats than those that are able to run more quickly for antipredator reasons. In our study case, *A. veronensis* is much slower in movements than any other lizard species in the assemblage, and therefore we predicted that it should inhabit habitats that are much denser in vegetation than any other species.

In Mediterranean environments, the high ambient temperatures (>35 °C) typical during summers may represent a constraint for reptile aboveground activities (Carretero and Llorente 1995; Rouag et al. 2007; Zamora-Camacho et al. 2013; Bouam et al. 2016). As a fourth hypothesis, we predicted that those species inhabiting open sunny habitats would exhibit more seasonally variable activity patterns, with peaks during the early spring months and scarce aboveground activity in the summer (Burke and Ner 2005). By contrast, species that are very linked to closed and cooler habitats would show a more constant aboveground activity pattern throughout the year. Thus, the number of observed individuals by month should be seasonally more variable in the species from open sunny habitats than those in more vegetated and cooler habitats.

Using a suite of statistical procedures including univariate, multivariate, and null model (Monte Carlo methods) analyses, we tested each of the four hypotheses presented above to describe the main "functional" characteristics of the studied lizard community.

Materials and methods

Study area

Field data were collected in a woodland area surrounding the villages of Manziana, Oriolo Romano, and Canale Monterano (approximate coordinates: 12°05′E, 42°06′N), about 50 km northwest of Rome and just outside west of the regional natural park Bracciano-Martignano (Latium, central Italy). The study area was a mixed oak woodland with European turkey oak (*Quercus cerris* L.) and Italian oak (*Quercus frainetto* Ten.) as dominant species,

and with open grasslands surrounding the wooded patches. In the drier parts of the forest, the trees were mainly holly oak (Quercus ilex L.) and field maple (Acer campestre L.), and species of basswood (genus Tilia L.) were also common inside the main forest patches. Elmleaf blackberry (Rubus ulmifolius Schott), European dewberry (Rubus caesius L.), Scotch broom (Cytisus scoparius (L.) Link), rough bindweed (Smilax aspera L.), bracken fern (Pteridium aquilinum (L.) Kuhn), blackthorn (Prunus spinosa L.), English ivy (Hedera helix L.), singleseed hawthorn (Crataegus monogyna Jacq.), dog rose (Rosa canina L.), and servicetree (Sorbus domestica L.) were the most common undergrowth species.

Monitoring

Details of the monitoring protocol were described by Rugiero et al. (2021) for L. bilineata. In the present paper, we also include the dataset presented in Rugiero et al. (2021). Monitoring was conducted during April-October 1991, 1992, 1993, 1996, and 1997. On each monitoring day, two or three researchers walked independently along haphazard transects without revisiting the same spots to avoid multiple sightings of the same individuals and, thus, statistical pseudoreplication (Hurlbert 1984). No fixed distance occurred between transects and there was no fixed time or fixed number of walked transects daily. Data collection was restricted to sunny days between the hours of 0900 and 1600 to minimize the impact of interdaily weather conditions. We observed lizards without any interference such as capture. We considered only those individuals that were observed active above ground, i.e., not under stones, tree branches, or other ground objects. We identified observed lizards by species, sex based on external features for those species that can be distinguished by them (not for the two gecko species and C. chalcides), and age class (adult or juvenile) based on both body size and, for some species (L. bilineata, P. muralis), dorsal coloration. For each sighted lizard, we recorded a habitat category defined by the dominance of a specific bushy plant taxon. Six habitat types were distinguished (Figs. 1a–1d):

Table 1. Synthesis of the number of lizard species observed at the study area by habitat type and by individual category (male, female, or juvenile).

Taxon	Category	Symbol	Rubus	Cytisus	Spartium	Grassland	Stony walls	Smilax aspera	Total
Italian Wall Lizard, Podarcis siculus	Males	PsM	51	77	13	369	114	41	665
	Females	PsF	39	73	22	401	133	28	696
	Juveniles	PsJ	7	17	8	211	91	11	345
Common Wall Lizard, Podarcis muralis	Males	PmM	598	233	189	31	916	176	2143
	Females	PmF	668	321	273	9	894	203	2165
	Juveniles	PmJ	133	16	4	5	231	11	400
Italian Three-toed Skink, Chalcides chalcides		Cc	6	41	33	311	3	0	394
Italian Slow Worm, Anguis veronensis	Males	AvM	1	0	0	0	2	1	4
	Females	AvF	1	0	0	0	0	0	1
	Juveniles	AvJ	2	1	0	0	2	0	5
Common Wall Gecko, Tarentola mauritanica		Tm	0	0	0	0	31	0	31
Mediterranean House Gecko, Hemidactylus turcicus		Ht	0	0	0	3	8	0	11
Western Green Lizard, Lacerta bilineata	Males	LbM	51	18	10	10	22	7	118
	Females	LbF	34	22	14	20	16	11	117
	Juveniles	LbJ	7	9	12	111	22	1	162
Habitat type availability (%)		Availability	20.69	16.73	15.41	16.87	17.54	12.75	

Note: Data from all seasons have been pooled. Habitat type taxa are blackberry (genus Rubus), broom (genera Cytisus and Spartium), and rough bindweed (Smilax aspera).

- (1) *Rubus* spp., which was the most wet habitat available to lizards at the study area and had in May a vegetation cover (established at 300 random 1 m \times 1 m spots by eye) = 72.3% \pm 21.4%;
 - (2) Cytisus scoparius, with a vegetation cover = $42.1\% \pm 33.1\%$;
- (3) Spanish broom (*Spartium junceum* L.), with a vegetation cover = $38.7\% \pm 11.1\%$;
- (4) open grassland with no bushy species, with a vegetation cover = $12.1\% \pm 3.3\%$:
- (5) stony wall (locally called "muretti a secco"), with a vegetation cover = $52.1\% \pm 43.2\%$. This habitat was the only human-made feature available to lizards at the study areas;
 - (6) *Smilax aspera*, with a vegetation cover = $59.4\% \pm 27.1\%$.

The vegetation cover calculations at each site were always undertaken by the same person; cover percentages were assessed at the moment of sighting of individual lizards. The relative availability of the various habitat types at the study areas is summarized in Table 1.

Mean body mass (g) of the various species was obtained from measurements made by one of us (M.C.) during previous studies on the genetics of these species (e.g., Capula and Ceccarelli 2003) and from the literature (e.g., for *C. chalcides*: Ferrandino et al. 2001). Also, no individual animals were killed for the genetic studies that preceded the current research.

Statistical procedures

Niche breadths of habitats used by species and, for those species in which it was possible to discriminate the sexes, by sex, were assessed by Simpson's (1949) index (B_S) and by a standardized equation transformed from Levins' (1968) formula (B_L) with its values ranging from 0 (maximum specialization) to 1 (maximum opportunism) (Luiselli 1992).

To verify whether one sex had, independently for each species, a higher habitat niche breadth than the other (hypothesis that can be anticipated because home ranges in reptiles are generally much larger in males than in females; see Rocha 1999), we pooled the various species and examined their mean habitat niche breadth. We also examined the habitat breadth hypothesis by season, using spring (April, May, and June), summer (July and August), and autumn (September and October) as season categories.

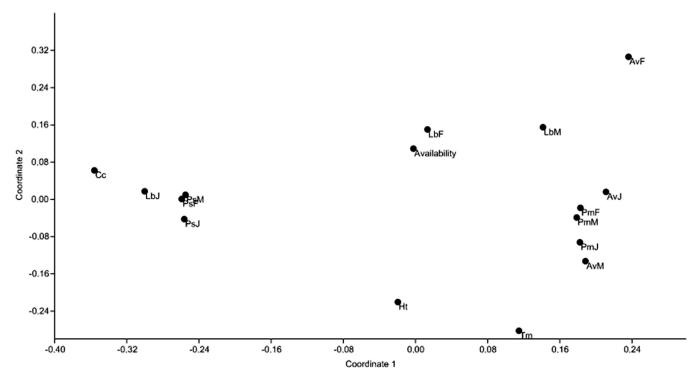
A non-metric multidimensional scaling (nMDS) analysis with the cosine distance, using PAST version 4.3 software (https://www.nhm.uio.no/english/research/infrastructure/past/), was carried out to cluster lizard individuals by sex, age class, and species in relation to habitat availability, with the centroids being reported in the output

of the analyses for the various species, individual categories, and habitat availability.

For the simulation study, datasets were inspected to determine the non-random structure in the studied lizard community by contrasting the actual data matrix as given in the original literature source (or as in the original data) with random "pseudocommunities" generated by Monte Carlo simulations (Gotelli and Graves 1996). We used the EcoSim software (Acquired Intelligence Corp., Kesey-Bear, Vermont, USA) to calculate habitat niche overlap indices between sympatric species and to generate Monte Carlo simulations. For each lizard sighting, we parameterized resource (habitat) item data as presences versus absences. As too many zeroes in the matrices can distort error levels while too often rejecting structure, we fixed zeroes prior to any analyses (Pianka 1986). Pianka's (1986) overlap formula was calculated for all lizard's group combinations; then, the original species utilization matrices were randomized by shuffling the original values among the resource states (habitats). We used three randomization algorithms (RA2, RA3, and RA4) of Lawlor (1980) because they have been shown to be particularly robust for niche overlap studies (Gotelli and Graves 1996). RA2 explores the assemblage structure in the generalist-specialist nature of the resource utilization matrix by conserving guild structure, but destroying observed niche breadth (Gotelli and Graves 1996). RA3 explores the guild structure by conserving niche breadth for each species, but destroying guild structure manifested by the zero structure of the resource utilization matrix (Gotelli and Graves 1996). RA4 retains both the niche breadth of the lizard species and the zero states in the resource utilization matrix, so among the lizards only the original non-zero electivities were randomly reassigned among the set of resource states originally used by that consumer (Lawlor 1980). For each pair of species, 30 000 random Monte Carlo permutations were generated. This number of permutations is enough to avoid biases in the results in calculations (Lehsten and Harmand 2006). Niche overlap values were calculated for each randomly generated matrices, and species-pair and community-summary statistics were computed (Friggens and Brown 2005). Actual overlap values were then compared with the distributions of the expected values, with the non-random structure being assumed when P(observed < expected) = 0.05 or less either with RA2, RA3,or RA4 (Gotelli and Graves 1996). In all cases, we define the resource use based on its availability (%) in the field.

For the seasonal analyses, we processed the data independently for spring (April, May, and June), summer (July and August), and autumn (September and October). Contingency table analysis by

Fig. 2. Scatter plot of a non-metric multidimensional scaling (nMDS), using the cosine distance, graphically representing the resemblance matrix between lizard individuals and habitat availability. Shown are the centroids of clusters of lizard individuals by sex, age class, and species and of habitat availability. Data from all seasons have been pooled. Symbols are as follows: Cc, Chalcides chalcides (Italian Threetoed Skink); Av, Anguis veronensis (Italian Slow Worm); Ht, Hemidactylus turcicus (Mediterranean House Gecko); Lb, Lacerta bilineata (Western Green Lizard); Pm, Podarcis muralis (Common Wall Lizard); Ps, Podarcis siculus (Italian Wall Lizard); Tm, Tarentola mauritanica (Common Wall Gecko); M, males; F, females; J, juveniles; Availability, habitat availability.



 χ^2 tests was carried out to analyze the frequency differences of lizard individuals observed by season and by species. Pearson's correlation coefficient was used to analyse the relationship between lizard body mass and habitat niche breadth, and between the observed sample sizes per species and the habitat niche breadth. In the text, means are presented with $\pm 1\,\mathrm{SD}$, and α set at 5%.

Results

General considerations

A total of 7257 lizard sightings, belonging to seven distinct species, were observed in the study area (Table 1). The commonest species was P. muralis (n = 4708 sightings), followed by P. siculus (n = 1706), L. bilineata (n = 397), and C. chalcides (n = 394). The other species were remarkably less common in the study area: T. mauritanica was seen only 31 times, H. turcicus was seen 11 times and A. veronensis was seen 10 times. Lacertidae species accounted for 93.8% of the total number of observed lizard individuals. A nMDS plot arranged the various groups of lizard individuals in clearly distinct sectors of the multidimensional space by sex, age class, and species (Fig. 2). The coordinate 1 explained 87.3% of the overall variance and coordinate 2 explained 11.9%. Chalcides chalcides, P. siculus, and L. bilineata juveniles were joined in the same cluster; P. muralis and A. veronensis were separate from each other; L. bilineata females clustered very close with the overall habitat availability; T. mauritanica and H. turcicus were separated from the other clusters but did not cluster jointly in the multidimensional space.

Hypothesis 1: the niche complementarity theory

Overall, there were no differences between the two groups (same bauplan, mean niche overlap = 0.57 ± 0.37 ; different bauplan, mean niche overlap = 0.51 ± 0.28 ; t = 0.433, P = 0.669). The three random reorganization algorithms indicated inconsistent

patterns of variation in mean habitat overlaps from the overlaps actually observed for the seven species along the six habitat variables: the observed overlap was significantly higher than the mean simulated value in RA3, whereas the observed overlap was significantly lower in RA4 and it was random in RA2 (Table 2). Thus, no evidence of a community structure compatible with overall interspecific competition was detected from our analyses. Therefore, the hypothesis that species with the same bauplan should non-randomly partition the available habitats and show less overlap in habitat niche overlap than species with different bauplans was not confirmed by our data.

In *L. bilineata*, the habitat niche overlap was very high between males and females (overlap = 0.929), low between males and juveniles (overlap = 0.343), and intermediate between females and juveniles (overlap = 0.554). In *P. siculus*, all the individual categories exhibited extremely high habitat niche overlaps: overlap = 0.998 between males and females, overlap = 0.981 between males and juveniles. In *P. muralis*, the trend was very similar to that of *P. siculus*, with very high overlap between males and females (overlap = 0.994), between males and juveniles (overlap = 0.970), and between females and juveniles (overlap = 0.939). For the other sympatric species, it was impossible to calculate these intraspecific overlap values because we were unable to sex them in the field.

Hypothesis 2: larger species have wider niche breadth

The largest species in the assemblage (*L. bilineata*) showed the widest habitat niche breadth ($B_L = 0.38$), followed by *P. muralis* ($B_L = 0.28$) and *P. siculus* ($B_L = 0.22$). The other four species had a considerably narrower niche breadth: *A. veronensis* ($B_L = 0.16$), *H. turcicus* ($B_L = 0.09$), *C. chalcides* ($B_L = 0.08$), and *T. mauritanica* ($B_L = 0$). These niche breadth values were not associated with respective sample sizes for each species (r = 0.462, P = 0.297, n = 7), but were

Table 2. Testing the niche complementarity hypothesis using habitat niche overlap simulation analysis for lizards at the study area in central Italy.

	RA2	RA3	RA4
Observed mean overlap	0.53870	0.53870	0.53870
Mean simulated overlap	0.57851	0.42382	0.76684
Variance simulated overlap	0.00095	0.00053	0.00092
Standardized effect size	-1.29004	5.01184	-7.50843
Random seed	-1645502148	-1800479482	-1525 427 312
$P(observed \le expected)$	0.10400	0.99999	0.00001
$P(observed \ge expected)$	0.89600	0.00001	0.99999
Observed variance	0.09309	0.09309	0.09309
Mean of simulated variances	0.06089	0.07930	0.01587
Variance of simulated variances	0.00006	0.00004	0.00002
$P(observed \le expected)$	1.00000	0.97000	0.99999
$P(observed \ge expected)$	0.00000	0.03000	0.00001

Note: Lawlor's (1980) RA2, RA3, and RA4 algorithms were used after 30 000 Monte Carlo simulations. These simulations were done with all season data pooled.

Table 3. Testing the hypothesis that larger species should have wider niche breadth using the values of habitat niche breadth, calculated for each individual category of the various species, at the study area in central Italy.

Taxon	Category	B_{S}	$B_{ m L}$
Italian Wall Lizard, Podarcis siculus	Males	2.77	0.25
	Females	2.60	0.23
	Juveniles	2.23	0.18
Common Wall Lizard, Podarcis muralis	Males	3.48	0.35
	Females	3.20	0.31
	Juveniles	2.24	0.18
Italian Three-toed Skink, Chalcides chalcides		1.56	0.08
Italian Slow Worm, Anguis veronensis	Males	2.67	0.24
-	Females	1.00	0.00
	Juveniles	2.78	0.25
Common Wall Lizard, Tarentola mauritanica		1.00	0.00
Mediterranean House Gecko, Hemidactylus turcicus		1.66	0.09
Western Green Lizard, Lacerta bilineata	Males	3.81	0.40
	Females	5.24	0.61
	Juveniles	2.01	0.14

Note: Data from all seasons have been pooled. B_S , niche breadth calculated using Simpson's formula; B_L , niche breadth calculated using Levins' formula.

significantly dependent on the relative body size of each species $(r=0.857, r^2=0.734, P=0.0018, n=7)$. The niche breadth values, by category of individuals within each species, are given in Table 3. Pooling the various species, males had mean niche breadth values similar to females $(0.31\pm0.08\,\mathrm{versus}\,0.29\pm0.25,$ respectively), so it may be concluded that species body size, and not the sex, significantly influenced the habitat niche breadth of these lizards. Overall, the null hypothesis 2 of larger species have no wider niche breath was rejected; thus, hypothesis 2 was supported by our field data. The niche breadth values did not vary by seasons (in all cases, P>0.05), and are, therefore, not further presented here.

Hypothesis 3: the slower species inhabit the most covered habitat types

At our study areas, the frequency of occurrence of the various species in the two habitats with the densest vegetation (Rubus and S. aspera) differed significantly from equality (observed versus expected: $\chi^2_{[6]} = 136.8$, P < 0.0001), with the slowest or most cryptically coloured species (A. veronensis) being observed in these two habitats much more frequently (50% of the cases) than any other species (in descending order: P. muralis 38%, L. bilineata 28%, P. siculus 10.4%, C. chalcides 1.5%, T. mauritanica and H. turcicus 0%). Overall, our data rejected null hypothesis 3 of no impact of species' speed, thus supporting the hypothesis 3.

Hypothesis 4: the species inhabiting open sunny habitats exhibit more seasonally variable activity patterns

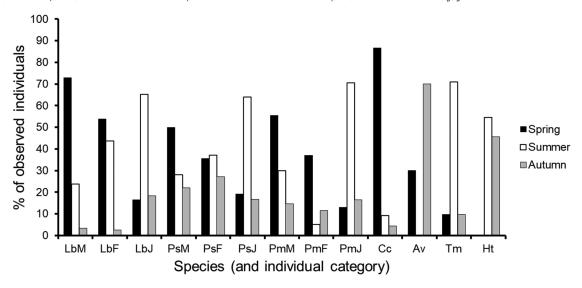
The percentage of individuals observed by season, for each of the study species, are given in Fig. 3. Contingency table analysis revealed that there were significant differences among species ($\chi^2_{[24]}=1262,\ P<0.0001$), with *L. bilineata* and *C. chalcides* being mostly observed in the springtime and the two *Podarcis* species being more regularly observed throughout the year. If we consider the species that occurred more frequently in the most open sunny habitat (open grasslands) versus those that occurred more frequently in the most covered habitats (i.e., *C. chalcides* versus *A. veronensis*), then there were significant differences ($\chi^2_{[2]}=135.7,\ P<0.0001$), with the former species showing a strong seasonality (peak of activity during springtime; sequential $\chi^2_{[2]}=274.8,\ P<0.0001$) and the latter showing no significant seasonality in its activity patterns ($\chi^2_{[2]}=4.6,\ P=0.148$) (Fig. 3). The null hypothesis of no impact of sunniness was rejected, thus supporting our hypothesis 4.

Discussion

General considerations

The studied lizard assemblages were characterized by a clear prevalence (over 90%) of Lacertidae species in terms of frequency of observed individuals: the two species of *Podarcis* were the most common, followed by *L. bilineata*, which is also the largest bodied

Fig. 3. Testing the hypothesis that species inhabiting open sunny habitats should exhibit more seasonally variable activity patterns using the percentage of lizard individuals observed by season at the study area in central Italy. Symbols are as follows: Cc, Chalcides chalcides (Italian Three-toed Skink; n = 394); Av, Anguis veronensis (Italian Slow Worm; n = 10); Ht, Hemidactylus turcicus (Mediterranean House Gecko; n = 11); LB, Lacerta bilineata (Western Green Lizard; n = 397); Pm, Podarcis muralis (Common Wall Lizard; n = 4708); Ps, Podarcis siculus (Italian Wall Lizard; n = 1706); Tm, Tarentola mauritanica (Common Wall Gecko; n = 28); M, males; F, females; J, juveniles.



of the seven saurian species present. Among the non-Lacertidae species, only C. chalcides were recorded frequently, whereas the remaining three species were clearly more rarely observed. These general frequency differences among lizard families mirror previous data from Mediterranean communities (e.g., Rugiero 2004; Santos and Poquet 2010) that are often inhabited by a remarkable variety of sympatric Lacertidae (Pérez Mellado 1982; Zakkak et al. 2015). The nMDS analysis showed that two clear groups of species were recognizable: one group of "open" areas, consisting of C. chalcides, P. siculus, and L. bilineata juveniles, and one group of "close vegetation", consisting of P. muralis and A. veronensis, with the other species being not clearly assignable to any of these two well-defined groups of taxa. This result appears to mirror the known habitat characteristics that have been described for these species (e.g., Corti et al. 2011); however, this is not sufficient per se to define whether the various species co-occurrences in the various habitats were determined essentially by ecological constraints ("bauplan" characteristics mediated by climatic and structural factors; sensu Arnold 1987) or by interspecific relationships (niche partitioning, e.g., Luiselli 2008). However, the four hypotheses tested in the present paper allow us to make some inferences on the reasons behind the observed habitat use patterns by species at the study areas in Mediterranean central Italy.

Testing the four hypotheses

In our first hypothesis, we predicted that habitat niche overlap between species with the same bauplans should be significantly lower than the overlaps between species of different bauplan groups. Thus, we hypothesized that species with the same bauplan would have non-randomly partitioned the habitat types. We found no consistent support for either of these predictions; indeed, patterns of habitat use overlap were not associated with bauplan. In *Anolis* lizards, species that use similar habitats tend to evolve similar body plans (i.e., ecomorphological convergence; Williams 1983; Losos et al. 1998). In cases where species with similar body plans overlap in habitat use, they may partition resources in other ways, such as temporally or along other resource axes (Luiselli 2008). Thus, our observations of a central Italian lizard community are not similar to those of *Anolis* lizards, perhaps because many tropical communities have higher species richness

and competition can be quite intense (e.g., on small islands; Calsbeek and Cox 2010).

Concerning hypothesis 2, the wider habitat niche breadth of the largest bodied species (L. bilineata) is interesting, because in this species, we detected a significant diversification of habitat use in relation to age. The strong propensity of juveniles to use open environments, which led them to be classified in the group also consisting of P. siculus and C. chalcides, changes ontogenetically, with adults being significantly more generalized (Rugiero et al. 2021). This is further confirmation that it is the body size, and not other ecological characteristics, that is strongly associated with the wider habitat niche breadth of this species. Furthermore, habitat niche breadth was nearly identical in 1- to 2-year-old juvenile L. bilineata population cohorts in comparison with similarly sized lizards of other species. Intraspecific competition avoidance and cannibalism appear to be the main reasons pushing juveniles to minimize habitat overlap with adults in the larger bodied L. bilineata at these study areas (Rugiero et al. 2021). The same pattern was also recorded from Anolis lizards, with adult male density having significant effects on juvenile perch height, perch width, and substrate use, thus suggesting that strong age-class competition may contribute to the ontogenetic differences in habitat choice (Delaney and Warner 2017a, 2017b).

Our third hypothesis, that lizard species with slower movements and cryptic colouration would inhabit more closed habitats, was supported in that *A. veronensis* was observed in the two habitat types with the densest vegetations significantly more frequently than was any other species. However, the patterns of dense habitat use for other lizard species did not indicate decreasing movement speed and crypticity. It is possible that this relationship is non-linear, and the benefits of dense vegetation are outweighed by other factors for lizards of a threshold movement speed and (or) crypticity.

Our fourth hypothesis was also related to vegetation density; we predicted that lizard species that use habitats with denser vegetation would show more temporally consistent, unseasonal activity, whereas those that use more open habitats would exhibit more seasonally variable activity. We found that lizard species that occurred primarily in open habitat had distinct seasonal activity peaks, whereas those that occurred primarily in densely

vegetated habitats had unseasonal activity patterns. This interesting result should be examined more fully with detailed studies of energy budgets and metabolic rates because these dramatic differences in behaviour associated with adjacent habitats could have important life-history implications.

Our data supported three of the four hypotheses of our study, with the niche complementarity hypothesis being clearly rejected by our study. The niche complementarity hypothesis was the only one that involved interspecific relationships as a causal factor for its acceptance, given that, under its assumptions, the habitat differences between species with the same bauplan should be due to the need to minimize interspecific competition (Schoener 1974). On the other hand, the other three hypotheses are based on size-related autecological exigencies (hypothesis 2), morphological constraints and physical performance (hypothesis 3), and eco-physiological constraints (hypothesis 4). Therefore, we think that these lizard communities are more clearly organized by autecological constraints and eco-physiological attributes, whereas the interspecific interactions produced apparent patterns of habitat niche divergences that are unlikely due to interspecific competition and the ghost of the competition past (Connell 1980; Alatalo and Lundberg 1983; Cressman and Křivan 2013; Bottin et al. 2016). This general conclusion was also confirmed by our null model analyses, which did not provide any evidence for a competitively structured assemblage of species under any of the randomization algorithms (Lawlor 1980) that we used and that have been shown elsewhere to be powerful tools for detecting structure signs of non-random niche partitioning in biotic communities (e.g., Gotelli and Graves 1996; Solida et al. 2011; Vignoli and Luiselli 2012). Nonetheless, our data cannot give firm conclusions on this issue because we would need to examine habitat use in sites with and without competitors to examine variation in habitat use in the absence of potential competition.

Acknowledgements

We are indebted to N. Sillero and an anonymous reviewer for helpful comments that improved the manuscript. Since we did not capture lizards for this study, no special authorization was needed from governmental authorities.

References

- Alatalo, R.V., and Lundberg, A. 1983. Laboratory experiments on habitat separation and foraging efficiency in marsh and willow tits. Ornis Scand. 14(2): 115–122. doi:10.2307/3676014.
- Arnold, E.N. 1987. Resource partition among lacertid lizards in southern Europe. J. Zool. 1(4): 739–782. doi:10.1111/j.1096-3642.1987.tb00753.x.
- Bottin, M., Soininen, J., Alard, D., and Rosebery, J. 2016. Diatom cooccurrence shows less segregation than predicted from niche modeling. PLoS ONE, 11(4): e0154581. doi:10.1371/journal.pone.0154581. PMID:27128737.
- Bouam, I., Necer, A., Saoudi, M., Tahar-Chaouch, L., and Khelfaoui, F. 2016.

 Diet and daily activity patterns of the lacertid lizard *Psammodromus algirus*(Sauria: Lacertidae) in a semi-arid Mediterranean region. Zool. Ecol. 26(3):
 244–252. doi:10.1080/21658005.2016.1196989.
- Burke, R.L., and Ner, S.E. 2005. Seasonal and diel activity patterns of Italian wall lizards, *Podarcis sicula campestris*, in New York. Northeast. Nat. **12**(3): 349–360. doi:10.1656/1092-6194(2005)012[0349:SADAPO]2.0.CO;2.
- Calsbeek, R., and Cox, R.M. 2010. Experimentally assessing the relative importance of predation and competition as agents of selection. Nature, 465(7298): 613–616. doi:10.1038/nature09020. PMID:20453837.
- Capizzi, D., and Luiselli, L. 1996. Feeding relationships and competitive interactions between phylogenetically unrelated predators (owls and snakes). Acta Oecol. 17(4): 265–284.
- Capula, M., and Ceccarelli, A. 2003. Distribution of genetic variation and taxonomy of insular and mainland populations of the Italian wall lizard, *Podarcis sicula*. Amphib. Reptilia, 24(4): 483–495. doi:10.1163/156853803322763945.
- Carretero, M.A., and Llorente, G.A. 1995. Thermal and temporal patterns of two Mediterranean Lacertidae. In Scientia Herpetologica: Papers submitted from the 7th O.G.M. of Societas Europaea Herpetologica, Barcelona, 15–19 September 1993. Edited by G.A. Llorente, A. Montori, X. Santos, and M.A. Carretero. Asociación Herpetológica Española, Barcelona. pp. 213–223.

Christian, K.A., and Waldschmidt, S. 1984. The relationship between lizard home range and body size: a reanalysis of the data. Herpetologica, **40**(1): 68–75

- Connell, J.H. 1980. Diversity and the coevolution of competitors, or the ghost of competition past. Oikos, **35**: 131–138. doi:10.2307/3544421.
- Corti, C., Capula, M., Luiselli, L., Razzetti, E., and Sindaco, R. 2011. Reptilia. Fauna d'Italia. Calderini editore, Bologna.
- Cressman, R., and Křivan, V. 2013. Two-patch population models with adaptive dispersal: the effects of varying dispersal speeds. J. Math. Biol. **67**(2): 329–358. doi:10.1007/s00285-012-0548-3. PMID:22660852.
- Delaney, D.M., and Warner, D.A. 2017a. Adult male density influences juvenile microhabitat use in a territorial lizard. Ethology, 123(2): 157–167. doi:10.1111/eth.12586
- Delaney, D.M., and Warner, D.A. 2017b. Effects of age- and sex-specific density on behaviour and survival in a territorial lizard (*Anolis sagrei*). Anim. Behav. **129**: 31–41. doi:10.1016/j.anbehav.2017.04.014.
- Escoriza, D., and Amat, F. 2021. Habitat partitioning and overlap by large lacertid lizards in southern Europe. Diversity, 13(4): 155. doi:10.3390/d13040155.
- Ferrandino, I., Viscardi, G., and Grimaldi, M.C. 2001. An immunohistochemical study of adenohypophyseal cells in the viviparous reptile *Chalcides chalcides*. Histochem. J. 33(1): 1–8. doi:10.1023/a:1017564211097. PMID:11352395.
- Flesch, A.D., Rosen, P.C., and Holm, P. 2017. Long-term changes in abundances of Sonoran Desert lizards reveal complex responses to climatic variation. Global Change Biol. 23(12): 5492–5508. doi:10.1111/gcb.13813. PMID:28712135.
- Friggens, M.M., and Brown, J.H. 2005. Niche partitioning in the cestode communities of two elasmobranchs. Oikos, 108(1): 76–84. doi:10.1111/j.0030-1299.2005. 13275.x.
- Gonçalves-Sousa, J.G., Mesquita, D.O., and Ávila, R.W. 2019. Structure of a lizard assemblage in a semiarid habitat of the Brazilian Caatinga. Herpetologica, 75(4): 301–314. doi:10.1655/Herpetologica-D-19-00026.1.
- Gotelli, N.J., and Graves, G.R. 1996. Null models in ecology Smithsonian Institution Press. Washington, D.C.
- Grundler, M.R., Pianka, E.R., Pelegrin, N., Cowan, M.A., and Rabosky, D.L. 2017. Stable isotope ecology of a hyper-diverse community of scincid lizards from arid Australia. PLoS ONE, 12(2): e0172879. doi:10.1371/journal.pone. 0172879. PMID:28245270.
- Hall, B.K. 1999. Evolutionary developmental biology. 2nd ed. Kluwer, Dordrecht, the Netherlands.
- Helmer, W., Strijbosch, H., and Scholte, P.T. 1989. Distribution and ecology of lizards in the Greek province of Evros. Amphib.-Reptilia, 10(2): 151–174. doi:10.1163/156853889X00188.
- Hurlbert, S.H. 1984. Pseudoreplication and the design of ecological field experiments. Ecol. Monogr. 54(2): 187–211. doi:10.2307/1942661.
- Jenssen, T.A., Hovde, K.A., and Taney, K.G. 1998. Size-related habitat use by nonbreeding Anolis carolinensis lizards. Copeia, 1998(3): 774–779. doi:10.2307/ 1447814
- Jiménez-Robles, O., and De la Riva, I. 2019. Lizards in the mist: Thermal niches constrained by habitat and microclimates in the Andes of southern Bolivia. J. Biogeogr. 46(8): 1676–1686. doi:10.1111/jbi.13660.
- Lawlor, L.R. 1980. Structure and stability in natural and randomly constructed competitive communities. Am. Nat. 116(3): 394–408. doi:10.1086/283634.
- Lehsten, V., and Harmand, P. 2006. Null models for species co-occurrence patterns: assessing bias and minimum iteration number for the sequential swap. Ecography, **29**(5): 786–792. doi:10.1111/j.0906-7590.2006.04626.x.
- Levins, R. 1968. Evolution in changing environments: some theoretical explorations. Princeton University Press, Princeton, N.J.
- Losos, J.B. 2011. Lizards in an evolutionary tree: ecology and adaptive radiation of anoles. University of California Press, Oakland.
- Losos, J.B., Jackman, T.R., Larson, R., de Queiroz, K., and Rodriguez-Schettino, L. 1998. Contingency and determinism in replicated adaptive radiations of island lizards. Science, 279: 2115–2118. doi:10.1126/science.279.5359.2115. PMID:9516114.
- Luiselli, L. 1992. The diet of the Slow worm, Anguis f. fragilis Linnaeus, 1758, in the Tarvisio Forest (Carnic Alps, NE Italy) (Squamata: Sauria: Anguidae). Herpetozoa, 5(3/4): 91–94.
- Luiselli, L. 2008. Do lizard communities partition the trophic niche? A worldwide meta-analysis using null models. Oikos, 117(3): 321–330. doi:10.1111/j.2007.0030-1299.16297.x.
- Maura, M., Vignoli, L., Bologna, M.A., Rugiero, L., and Luiselli, L. 2011. Population density of syntopic, differently sized lizards in three fragmented woodlands from Mediterranean Central Italy. Commun. Ecol. 12(2): 249–258. doi:10.1556/ComEc.12.2011.2.14.
- Pérez Mellado, V. 1982. Estructura en una taxocenosis de Lacertidae (Sauria, Reptilia) del sistema central Mediterránea. Serie de Estudios Biológicos, 6(6): 39–64. doi:10.14198/MDTRRA1982.6.03.
- Pianka, E.R. 1986. Ecology and natural history of desert lizards. Princeton University Press, Princeton, N.J.
- Powell, G.L., and Russell, A.P. 1992. Locomotor correlates of ecomorph designation in *Anolis*: an examination of three sympatric species from Jamaica. Can. J. Zool. 70(4): 725–739. doi:10.1139/z92-107.
- Pringle, R.M., Kartzinel, T.R., Palmer, T.M., Thurman, T.J., Fox-Dobbs, K., Xu, C.C., et al. 2019. Predator-induced collapse of niche structure and species coexistence. Nature, 570(7759): 58–64. doi:10.1038/s41586-019-1264-6. PMID:31168105.

Rieppel, O. 2006. Type'in morphology and phylogeny. J. Morphol. **267**(5): 528–535. doi:10.1002/jmor.10424.

- Rocha, C.F.D. 1999. Home range of the tropidurid lizard *Liolaemus lutzae*: sexual and body size differences. Rev. Bras. Biol. 59(1): 125–130. doi:10.1590/ S0034-71081999000100016.
- Rouag, R., Djilali, H., Gueraiche, H., and Luiselli, L. 2007. Resource partitioning patterns between two sympatric lizard species from Algeria. J. Arid Environ. 69(1): 158–168. doi:10.1016/j.jaridenv.2006.08.008.
- Rugiero, L. 2004. Composition of the reptile communities in five urban protected areas of different isolation degrees. Herpetozoa, 16(3-4): 151-155.
- Rugiero, L., Capula, M., Di Vittorio, M., Dendi, D., Meek, R., and Luiselli, L. 2021. Ontogenetic habitat use and density of the green lizard (*Lacerta bilineata*) in contrasted landscapes in France and Italy. Conservation, 1(1): 1–16. doi:10.3390/ conservation1010001.
- Rugiero, L., Capula, M., Filippi, L., and Luiselli, L. 1995. Food habits of Mediterranean populations of the Smooth snake (Coronella austriaca). Herpetol. J. 5: 316–318
- Saint Girons, H., and Bradshaw, S.D. 1989. Sédentarité, déplacements et répartition des individus dans une population de *Lacerta viridis* (Laurenti, 1768) (Lacertilia, Lacertidae). Bijdragen tot de Dierkunde, **59**(2): 63–70. doi:10.1163/26660644-05902001.
- Santos, X., and Poquet, J.M. 2010. Ecological succession and habitat attributes affect the postfire response of a Mediterranean reptile community. Eur. J. Wildl. Res. **56**(6): 895–905. doi:10.1007/s10344-010-0387-8.
- Schoener, T.W. 1974. Resource partitioning in ecological communities. Science, 185(4145): 27–39. doi:10.1126/science.185.4145.27. PMID:17779277.
- Sheu, Y., Zurano, J.P., Ribeiro-Junior, M.A., Ávila-Pires, T.C., Rodrigues, M.T., Colli, G.R., et al. 2020. The combined role of dispersal and niche evolution in the diversification of Neotropical lizards. Ecol. Evol. 10(5): 2608– 2625. doi:10.1002/ece3.6091. PMID:32185006.
- Sillero, N., and Gomes, V. 2016. Living in clusters: the local spatial segregation of a lizard community. Basic Appl. Herpetol. **30**: 61–75. doi:10.11160/bah.16002.
- Sillero, N., Argaña, E., Matos, C., Franch, M., Kaliontzopoulou, A., and Carretero, M.A. 2020. Local segregation of realised niches in lizards. ISPRS Int. J. Geo-Inf. 9(12): 764. doi:10.3390/ijgi9120764.
- Simbula, G., Luiselli, L., and Vignoli, L. 2019. Lizards and the city: A community study of Lacertidae and Gekkonidae from an archaeological park in Rome. Zool. Anz. 283: 20–26. doi:10.1016/j.jcz.2019.08.001.
- Simpson, E.H. 1949. Measurement of diversity. Nature, 163(4148): 688–688. doi:10.1038/163688a0.

- Solida, L., Celant, A., Luiselli, L., Grasso, D.A., Mori, A., and Fanfani, A. 2011. Competition for foraging resources and coexistence of two syntopic species of Messor harvester ants in Mediterranean grassland. Ecol. Entomol. 36(4): 409–416. doi:10.1111/j.1365-2311.2011.01287.x.
- Stankowich, T., and Stensrud, C. 2019. Small but spiny: the evolution of antipredator defenses in Madagascar tenrecs. J. Mammal. **100**(1): 13–20. doi:10.1093/jmammal/gyz003.
- Toft, C.A. 1985. Resource partitioning in amphibians and reptiles. Copeia, 1985(1): 1–21. doi:10.2307/1444785.
- Tsessarsky, A.A. 2020. Role of paedomorphosis in the emergence of the skull bauplan in Acipenseriformes (Actinopterygii). Biol. Bull. Rev. 10(5): 427– 440. doi:10.1134/S2079086420050084.
- Turner, F.B., Jennrich, R.I., and Weintraub, J.D. 1969. Home ranges and body size of lizards. Ecology, 50(6): 1076–1081. doi:10.2307/1936898.
- Vacheva, E.D., Naumov, B.Y., and Tzankov, N.D. 2020. Diversity and habitat preferences in lizard assemblages (Reptilia: Sauria) from model territories in western Bulgaria. Acta Zool. Bulg. 72(3): 385–396.
- ries in western Bulgaria. Acta Zool. Bulg. **72**(3): 385–396. Vanhooydonck, B., and Van Damme, R. 2003. Relationships between locomotor performance, microhabitat use and antipredator behaviour in lacertid lizards. Funct. Ecol. **17**(2): 160–169. doi:10.1046/j.1365-2435.2003.00716.x.
- Vignoli, L., and Luiselli, L. 2012. Dietary relationships among coexisting anuran amphibians: a worldwide quantitative review. Oecologia, **169**(2): 499–509. doi:10.1007/s00442-011-2204-9. PMID:22159990.
- Williams, E.E. 1983. Ecomorphs, faunas, island size, and diverse end points in island radiations of Anolis. In Lizard ecology: studies of a model organism. Edited by R.B. Huey, E.R. Pianka, and T.W. Schoener. Harvard University Press, Cambridge, Mass. pp. 326–370.
- Willmore, K.E. 2012. The body plan concept and its centrality in evo-devo. Evol. Educ. Outreach, 5(2): 219–230. doi:10.1007/s12052-012-0424-z.
- Woodger, J.H. 1945. On biological transformations. In Essays on growth and form, presented to D'Arcy Wentworth Thompson. Edited by W.E. Le Gros Clark and P.B. Medawar. Oxford University Press, Oxford. pp. 95–120.
- Zakkak, S., Halley, J.M., Akriotis, T., and Kati, V. 2015. Lizards along an agricultural land abandonment gradient in Pindos Mountains, Greece. Amphib.-Reptilia. 36(3): 253–264. doi:10.1163/15685381-00003002.
- Zamora-Camacho, F.J., Reguera, S., Moreno-Rueda, G., and Pleguezuelos, J.M. 2013. Patterns of seasonal activity in a Mediterranean lizard along a 2200 m altitudinal gradient. J. Thermal Biol. 38(2): 64–69. doi:10.1016/j.jtherbio.2012. 11.002